

## 100% Standard tiered warranty 97.5% ADDED VALUE FROM WARRANTY 90% 1 5 10 15 20 25

25 25-year performance warranty

10 10-year warranty on materials and workmanship

## We Make Solar Evolve

## EliTe POLY

## Polycrystalline Module

ET-P660280WW/WB 280W ET-P660275WW/WB 275W ET-P660270WW/WB 270W ET-P660265WW/WB 265W

Rich Product Portfolio & Innovative Product Strategy, satisfy customer needs to the best, and keep the customers' overall costs to the lowest.



High Conversion Efficiency

Industry-leading processing techniques realize great module efficiency to a maximum of 17.21%, steady power output guaranteed.



Anti-reflective Coating and Reduce O&M Costs
Easier to clean by rainwater to remove dirt on the glass surface,
making higher power output and lower maintenance costs.



0 to +5W Positive Tolerance Gain more power yields than expected.



Excellent Loading Capability 2400Pa wind loads, 5400Pa snow loads. Durable and long-lasting.



Top-quality & Trustworthy Product Rigorous Quality Management System built. Multiple internationally recognized PV industry standard certifications attained.

IEC 61215 Ed.2 IEC 61730 IEC 61701 IEC 62716













ELECTRICAL SPECIFICATIONS (STC)					
Model Type	ET-P660280WW ET-P660280WB	ET-P660275WW ET-P660275WB	ET-P660270WW ET-P660270WB	ET-P660265WW ET-P660265WB	
Peak Power (Pmax)	280W	275W	270W	265W	
Module Efficiency	17.21%	16.90%	16.60%	16.29%	
Maximum Power Voltage (Vmp)	31.68V	31.32V	30.97V	30.74V	
Maximum Power Current (Imp)	8.84A	8.78A	8.72A	8.62A	
Open Circuit Voltage (Voc)	39.16V	38.92V	38.72V	38.29V	
Short Circuit Current (Isc)	9.47A	9.35A	9.31A	9.24A	
Power Tolerance	0 to +5W				
Operating Temperature	- 40 ~ + 85°C				
Maximum System Voltage	DC 1000V				
Nominal Operating Cell Temperature	e 45±2℃				
Fire Safety	Class C				
Maximum Series Fuse Rating	20A				
ELECTRICAL SPECIFICAT	IONS (NOCT)				
Model Type	ET-P660280WW ET-P660280WB	ET-P660275WW ET-P660275WB	ET-P660270WW ET-P660270WB	ET-P660265WW ET-P660265WB	
Peak Power (Pmax)	206.3W	202.6W	199.1W	196.8W	
Maximum Power Voltage (Vmp)	29.10V	28.90V	28.50V	28.30V	
Maximum Power Current (Imp)	7.09A	7.00A	6.98A	6.96A	

36.00V

7.54A

MECHANICAL	SPECIFICATIONS	
Cell Type	156.75mm x 156.75mm	
Number of Cells	60 cells in series	
Weight	18.5 kg (40.79 lbs)	
Dimension	1640×992×35mm (64.57×39.06×1.38 inch)	
Max Load	5400 Pascals ( 112 lb/ft²)	
Junction Box	≥IP67 rated	
Connector	Z4S-abcde/JM601	
Origin	China	

36.20V

7.63A

Open Circuit Voltage (Voc)

Short Circuit Current (Isc)

TEMPERATURE COEFFICIENT	
Temp. Coeff. of Isc (TK Isc)	0.04% /°C
Temp. Coeff. of Voc (TK Voc)	-0.34% /°C
Temp. Coeff. of Pmax (TK Pmax)	-0.41% /°C

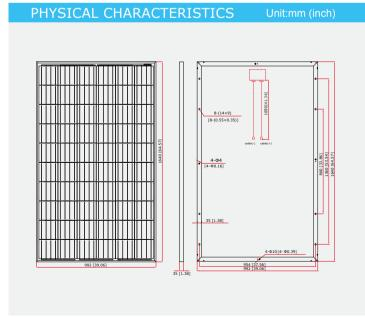
35.50V

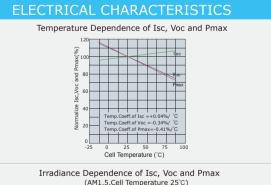
7.45A

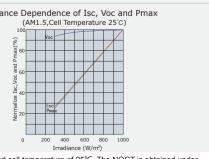
35.90V

7.48A

PACKING MANNER			
Container	40' HQ		
Pieces per Pallet	30		
Pieces per Container	840		







**Note:** the specifications are obtained under the Standard Test Conditons (STCs): 1000 W/m² solar irradiance, 1.5 Air Mass, and cell temperature of 25°C. The NOCT is obtained under the Test Conditions: 800 W/m², 20°C ambient temperature, 1m/s wind speed, AM 1.5 spectrum.

Please contact support@etsolar.com for technical support. The actual transactions will be subject to the contracts. This parameters is for reference only and it is not a part of the contracts. The specifications are subject to change without prior notice.

The connectors listed in the datasheets are for reference only and it is not a part of the contract. The connector we use for the customer's order is not limited to the types listed in the datasheet, which is subject to change without prior notice. The installers need to use the same connector type to PV system.